KEY STRUCTURES

Chapter 1

Part 1

He plays with me / her / them / it.



Part 2

He doesn't argue with me / us / you.








Part 1

In this part, you will learn to use the simple present tense to talk about facts. You will also learn to use some object pronouns (him / her / them / it).

He / She	listens to plays with	him. her.
	doesn't laugh at doesn't fight with	them. it.



Let's meet Hailey Kenny.





What do they do to each other?

Remember to use the third person singular.

Hailey plays with Teddy.

She listens to Teddy.





What do they do to each other?





What do they do to each other?

Hailey plays with Teddy.

She listens to Teddy.

Can we replace Teddy with an object pronoun here?



What do they do to each other?

Hailey plays with Teddy.

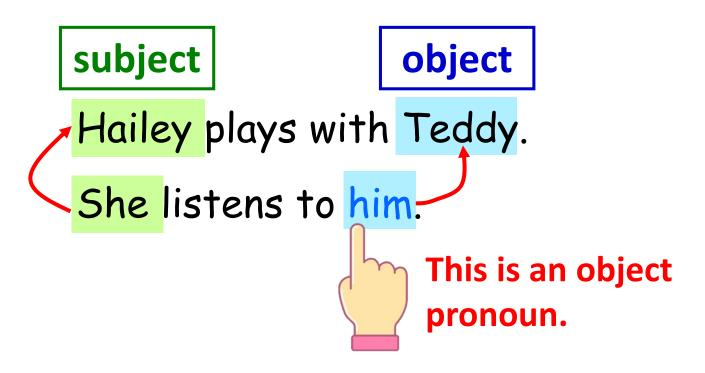
She listens to Feddy.

Can we replace Teddy with an object pronoun here?



Object pronouns: him

What do they do to each other?





Now let's look at these sentences.

Remember not to change the verb after doesn't.

Teddy doesn't laugh at Hailey.

He doesn't fight with Hailey.



Now let's look at these sentences.

Teddy doesn't laugh at Hailey.
her
He doesn't fight with Mailey.

Can we replace Hailey with an object pronoun here?



Object pronouns: her

Now let's look at these sentences.

Teddy doesn't laugh at Hailey. He doesn't fight with her.





Object pronouns: them

What are some other object pronouns we can use?



Sally loves her parents.

She listens to them.

We use *them* to refer to more than one person.



Object pronouns: them

What are some other object pronouns we can use?





Sally loves her parents.

plays with

She listens to ?...



Sally has a pet. What object pronoun can use to talk about it?



Object pronouns: it

What are some other object pronouns we can use?



Sally loves her plagents.

plays with

She plays with?



Object pronouns: it

What are some other object pronouns we can use?



Sally loves her dog.

She plays with ?



Review

him



I have a brother.

I like playing with him.



Jane is my sister.
I listen to her.

them



Pat has two brothers. She doesn't fight with them.



I have a turtle.
I take care of it.



1. Choose the correct answers.

I love my parents.

I listen to (her / him /(them)).

I have a big brother.

I play with (her / him / them).

2. When picture is this sentence talking about?

He shouts at her.



B.



3. Fill in the blank.

This is Lucy.

I like to play with <u>her</u> at school.



4. Fill in the blank.

This is Mr and Mrs Wong.

I say 'good morning' to <u>them</u> every morning.

Part 2

In this part, you will continue to learn to use object pronouns (me / you / us).

You	look after talk to	me. us.
I	don't argue with don't shout at	you.



Do you remember how to use object pronouns?

The like the later than the like the later than the like the later than the later



I talk to him.

I read books with her.

I play with it.

Object pronouns: me

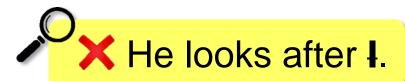
Now let's learn how to use me, us and you.



This is Peter.

I talk to him.

He looks after me.





Object pronouns: us

Now let's learn how to use me, us and you.

This is Jenny.

We study with her.

She doesn't argue with us.





Object pronouns: you

Now let's learn how to use me, us and you.



= Peter (one person)
I like talking to you.

You can refer to one person or more than one person.



I like playing with <u>you</u>.









Review





He doesn't yell at me.

He doesn't argue with us.







1. Replace the word in blue with the correct object pronoun.

her

Can I talk to Susie?

2. Replace the words in blue with the correct object pronoun.

US

Mrs Chan wants to talk to Jane and I.

3. Fill in the blanks with the correct object pronouns.

```
Dear Sam,

I am happy to be friends with

you

You often share toys with

me

Thank you!
```

Love, Sally

4. Fill in the blanks with the correct object pronouns.

```
Dear Judy,

You are a very good girl. I like <u>You</u>.

My sister and I want to say 'thanks'
because you always help <u>us</u>.

Love,

Bianca
```

